CIST100 Introduction to Information Technology

Portfolio Project Part 2

Joshua Martz

Integrated Projects Using Microsoft Office

Fall 2013

1. Creating a Flyer Using Word:





Wind your way through five hours of

breathtaking mountainous scenery.

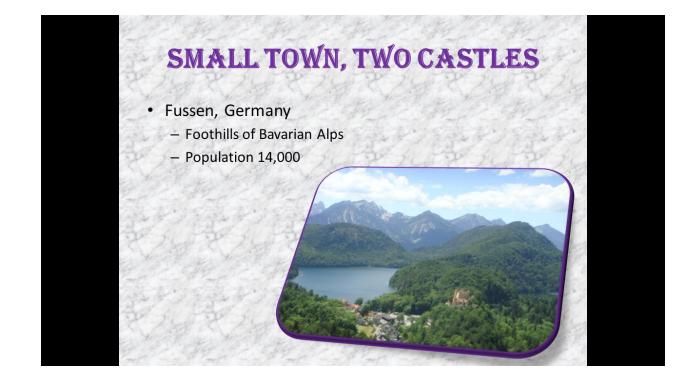
- \$12.00 per rider
- Complimentary snacks



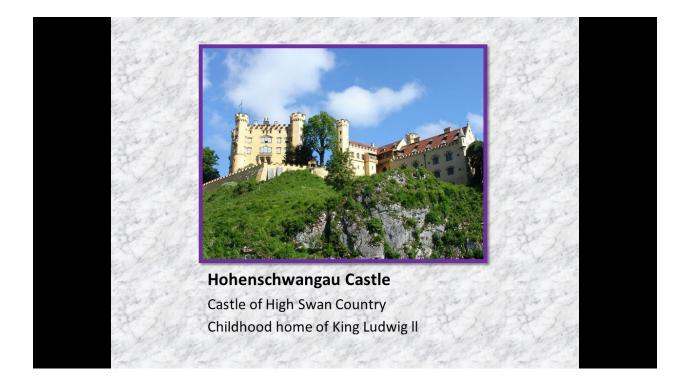
Call Warner Depot at 555-1283 for a *ride to remember!*

2. Creating a Presentation Using PowerPoint:



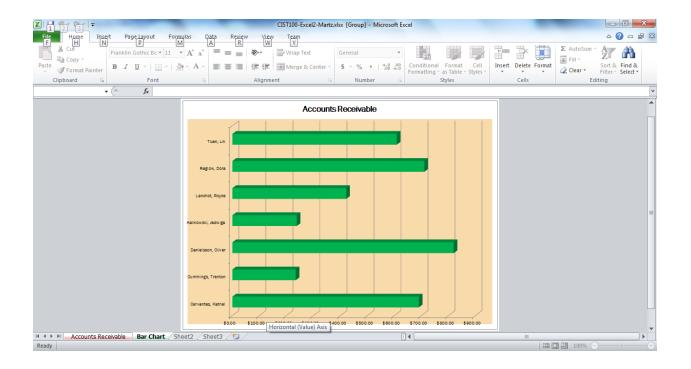






3. Creating a Spreadsheet and Its Associated Graph Using Excel:

K I F			-	CIST100-Exce	2-Martz.xlsx [Group] -	Microsoft Excel			_	-		
File F Paste	H N Franklin Go	thic Bc - 11 · A A		View Team W Y Vrap Text Wrap Text F Merge & C lignment	enter + \$ + % 9	Form	ditional Format atting × as Table × Styles		ert Delete Format Cells	∑ AutoSt Fill ▼ Clear ▼	um * A	
	A15 👻 🕤	f _x	_	_			_					1.0
	A	В	С	D	E	F	G	Н	1	J	K	L
1		Aficio	onado	Guitar	Parts							
2	N	Monthly Accounts Receivable Balance Report										
3	Customer	Beginning Balance	Credits	Payments	Purchases	Service Charge	New Balance					
4	Cervantes, Katriel	\$803.01	\$56.92	\$277.02	\$207.94	\$12.90	\$689.91					
5	Cummings, Trenton	285.05	87.41	182.11	218.22	0.43	234.18					
6	Danielsson, Oliver	702.13	79.33	180.09	364.02	12.17	818.90					
7	Kalinowski, Jadwiga	438.37	60.90	331.10	190.39	1.28	238.04					
8	Lanchot, Royce	378.81	48.55	126.15	211.38	5.61	421.10					
9	Raglow, Dora	710.99	55.62	231.37	274.71	11.66	710.37					
10	Tuan, Lin	482.74	85.01	129.67	332.89	7.37	608.32					
11	Totals	\$3,801.10	\$473.74	\$1,457.51	\$1,799.55	\$51.42	\$3,720.82					
12	Highest	\$803.01	\$87.41	\$331.10	\$364.02	\$12.90	\$818.90					
13	Lowest	\$285.05	\$48.55	\$126.15	\$190.39	\$0.43	\$234.18					
	Average	\$543.01	\$67.68	\$208.22	\$257.08	\$7.35	\$531.55					
15 16												
17												
	Accounts Receivable	Bar Chart Sheet?	Sheet3 / 🖓 🗌			Ī 4 🗌						▶ []
lead		Jun Ghare _ Jileetz / .								□ <u>□</u> 100%		



4. Creating a Database and its Associated Query and Repot Using Access:

			CIST100-Access-Martz : D	atabase (Access 200	7 - 2010) - N	ficrosoft Access		- 0 ×
File Home Create Exte	ernal Data Dat	abase Tools						۵ (
Cut	A Z Z Descer	ding V Selection -			e Replace	v v	1 M -	
View Paste	Filter	e Sort 🍸 Toggle Filter	Refresh			B I ∐ A - ∛ - ☆ - ≡ ≡ ≡	· ·	
Views Clipboard 🕞		t & Filter	Records	Fin		Text Formatting	Far	
All Access Objects 🛛 🕞 «	Client Statu	s Report						
iearch 🔎								
Tables ×	š —	Client Status	Report			Thursday, January 30, 2014		
Client Address Information		Gilent Statu	ысроп			9:53:49 PM		
Client Financial Information	Client	Client Name	Amount Pa	id Current Du	e Trainer			
Trainer Address	Number				Number	r		
Trainer Financial	BS27	Blant and Sons	\$11,876.0	0 \$892.50	42			
Queries *	CE16	Center Services	\$12,512.0	0 \$1,672.00	48			
Reports	CP27	Calder Plastics	\$5,725.0	0 \$0.00	48			
Client Status Report	EU28	Elba's Furniture	\$3,245.0	0 \$202.00	53			
	FI28	Farrow-Idsen	\$8,287.5					
	FL93	Fairland Lawn	\$976.0					
	HN83	Hurley National	\$0.0	0 \$0.00	48			
	MC28	Morgan-Alyssa	\$3,456.0	0 \$572.00	42			
	PS82	PRIM Staffing	\$7,500.0	0 \$485.00	53			
	TE26	Telton-Edwards	\$6,775.0	0 \$0.00	48			
					_			
				\$4,749.00				
				Page 1 of 1				
Report View	J							Num Lock 🔲 🗔 🗄